


Using the space provided, label each part of the cat below. Then, write a short sentence or two describing each part. Check your answers on pages 6 and 7 of the book.





Origami Pets Reference: Pages 6–7

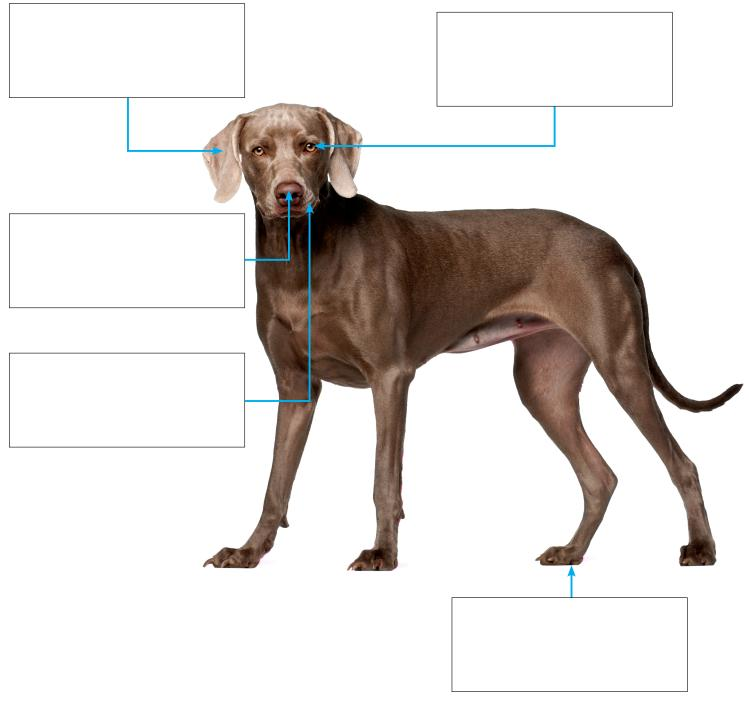
Page 1 of 1





NAME DATE

Using the space provided, label each part of the dog below. Then, write a short sentence or two describing each part. Check your answers on pages 10 and 11 of the book.






Origami Pets Reference: Pages 10–11

Page 1 of 1





Using the space provided, label each part of the frog below. Then, write a short sentence or two describing each part. Check your answers on pages 14 and 15 of the book.





Origami Pets

Reference: Pages 14–15


Page 1 of 1





DATE

Using the space provided, label each part of the goldfish below. Then, write a short sentence or two describing each part. Check your answers on pages 18 and 19 of the book.





Origami

Pets

Reference: Pages 18–19


Page 1 of 1





NAME DATE

Using the space provided, label each part of the hamster below. Then, write a short sentence or two describing each part. Check your answers on pages 22 and 23 of the book.





Origami


Pets Reference: Pages 22–23 Page 1 of 1





DATE

Using the space provided, label each part of the rabbit below. Then, write a short sentence or two describing each part. Check your answers on pages 26 and 27 of the book.





Origami Pets

Reference: Pages 26–27

Page 1 of 1

