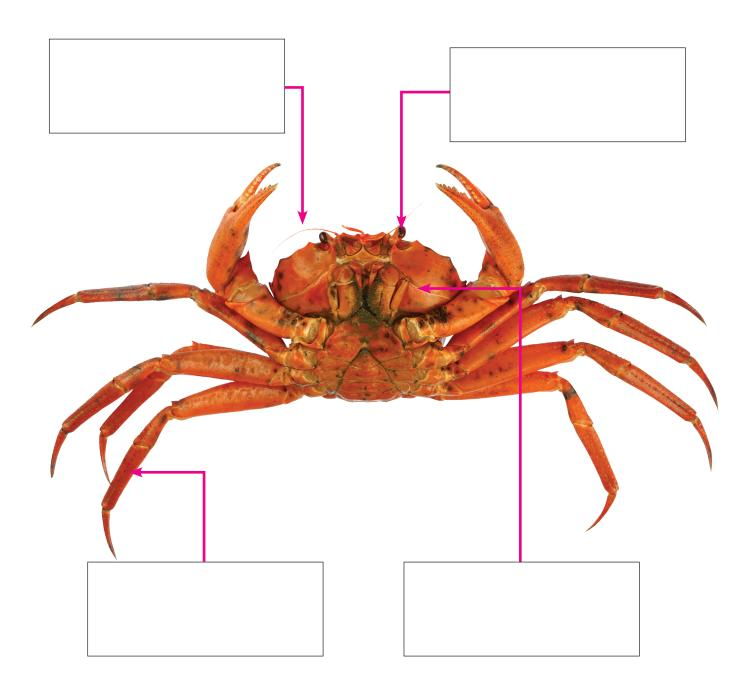


Using the space provided, label each part of the crab below. Then, write a short sentence or two describing each part. Check your answers on pages 6 and 7 of the book.





# **Origami Ocean Life** Reference: Pages 6–7


Page 1 of 1





NAME DATE

Using the space provided, label each part of the dolphin below. Then, write a short sentence or two describing each part. Check your answers on pages 10 and 11 of the book.






### **Origami** Ocean Life Reference: Pages 10–11

Page 1 of 1





Using the space provided, label each part of the fish below. Then, write a short sentence or two describing each part. Check your answers on pages 14 and 15 of the book.





#### Origami Ocean Life Reference: Pages 14–15


Page 1 of 1





NAME	
DATE	

Using the space provided, label each part of the sea otter below. Then, write a short sentence or two describing each part. Check your answers on pages 18 and 19 of the book.





## Origami Ocean Life Reference: Pages 18–19


Page 1 of 1





NAME DATE

Using the space provided, label each part of the sea turtle below. Then, write a short sentence or two describing each part. Check your answers on pages 22 and 23 of the book.





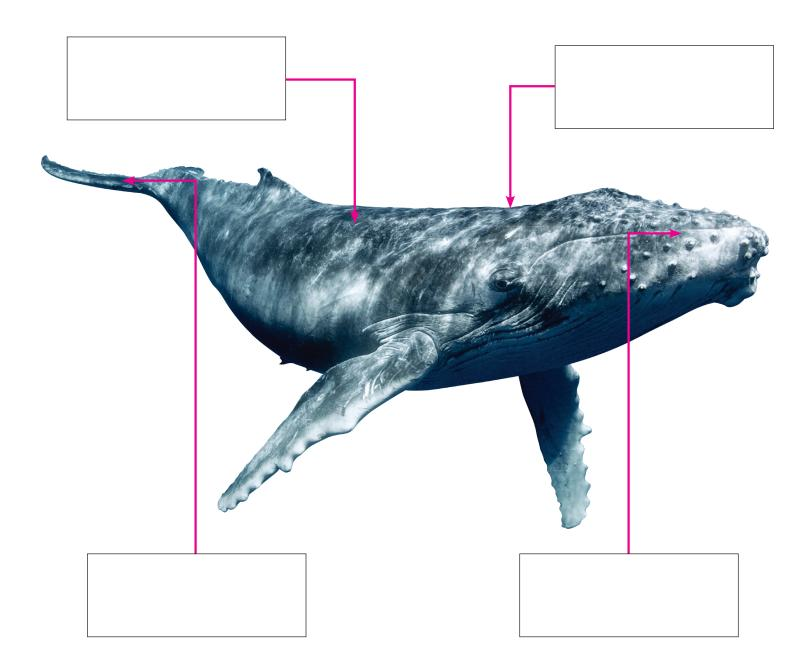
## **Origami Ocean Life** Reference: Pages 22–23


Page 1 of 1





Using the space provided, label each part of the whale below. Then, write a short sentence or two describing each part. Check your answers on pages 26 and 27 of the book.





### **Origami Ocean Life** Reference: Pages 26–27

Page 1 of 1

