


Meet the DuckFollow the instructions to complete the activity.

NAME	
DATE	

Using the space provided, label each part of the duck below. Then, write a short sentence or two describing each part. Check your answers on pages 6 and 7 of the book.



www.openlightbox.com



Meet the OstrichFollow the instructions to complete the activity.

NAME	
DATE	

Using the space provided, label each part of the ostrich below. Then, write a short sentence or two describing each part. Check your answers on pages 10 and 11 of the book.





Origami



Meet the OwlFollow the instructions to complete the activity.

NAME		
DATE		

Using the space provided, label each part of the owl below. Then, write a short sentence or two describing each part. Check your answers on pages 14 and 15 of the book.








Meet the PeacockFollow the instructions to complete the activity.

NAME	
DATE	

Using the space provided, label each part of the peacock below. Then, write a short sentence or two describing each part. Check your answers on pages 18 and 19 of the book.






Meet the PelicanFollow the instructions to complete the activity.

NAME	
DATE	

Using the space provided, label each part of the pelican below. Then, write a short sentence or two describing each part. Check your answers on pages 22 and 23 of the book.







Meet the PenguinFollow the instructions to complete the activity.

NAME	
DATE	

Using the space provided, label each part of the penguin below. Then, write a short sentence or two describing each part. Check your answers on pages 26 and 27 of the book.

