


NAME

DATE

Using the information found on pages 6 and 7 of the book, label each piece of equipment shown below. Identify its purpose and explain why it is important.



Skirt Personal Flotation Device Cockpit Helmet Wet Suit Double-Bladed Kayak Paddle



Outdoor Adventures and Sports Kayaking

Reference: Pages 6–7





Use the information found in *Kayaking* to fill in the blanks below.

- Kayaks are made out of ______ or fiberglass.
 Kayakers should always check ______ reports before going on a trip.
 Water skiing was invented in ______ by an 18-year-old boy named Ralph Samuelson.
 The ______ Barrier Reef, in Australia, is the largest coral barrier reef in the world.
 Rescue skills include ______ resuscitation (CPR) and basic first aid.
- 6. High and low bracing requires kayakers to push the ______ of their paddle against the flow of water.





Outdoor Adventures and Sports Kayaking Reference: All Pages

Page 1 of 1





Reference: All Pages

Using information found in the book, verify whether the following statements are true or false. Check your answers in the book. List the page number where you found the information beside your answer.

KAVAKING Kayakin				
Statement 5	A kayak is a large, heavy boat. It has two openings in the center called cockpits.	TrueFalse	Page Number	
Statement 4	There are six levels, or classes, of difficulty for kayaking.	TrueFalse	Page Number	
Statement 3	At the Winter Olympic Games, there are kayaking competitions for both men and women.	TrueFalse	Page Number	
Statement 2	Touring kayaks are larger than many other types of kayaks.	TrueFalse	Page Number	
Statement 1	The most important kayaking techniques for beginners are the forward, sweep, and brace strokes.	TrueFalse	Page Number	




NAME

DATE

Using the information found on pages 14 and 15 of the book, label and briefly describe each outdoor adventure shown below.





Water Skiing

g Canoeing

Fishing Whitewater Rafting



Outdoor Adventures and Sports Kayaking

Reference: Pages 14–15








Write a Letter
Follow the instructions to complete the activity.

Imagine you are on a kayaking adventure at any one of the four sites featured on pages 16 and 17 of the book. Write a letter to your family describing your trip. What sights have you seen? What activities have you done?



Name of Location:





Outdoor Adventures and Sports Kayaking

Reference: Pages 16–17

Page 1 of 1





1	Where does a kayaker sit?		
•			
2	What piece of equipment is used to steer the kayak?		
3	How many classes of rapids are there?		
4	What are the three main kayaking strokes?		
_			
5	What year did kayaking become an Olympic sport?		
6	Who designed the first two types of kayaks?		
_			



Outdoor Adventures and Sports Kayaking Reference: All Pages







Key Words Match-Up

NAME

DATE

Write the words from the list below in the box above the correct definition for each word.

KEY WORDS

bait	obstructions	Your score is
barrier reef	parallel	
extreme sport	rapids	
fiberglass	recreational	0/
hypothermia	synthetic	70

1.

shallow parts of rivers where rocks are exposed and fast-moving water creates waves

2.

a dangerous loss of body heat caused by extremely cold weather

3.

a coral reef that runs along a shoreline but is separated from the shore by water

- **4.** made by people; not natural
- 5. food used to catch fish

- difficult or dangerous physical activity
- 7.

6.

being the same distance apart at all points

- 8. a strong material made from fine threads of glass
- 9.

objects in the water that a kayaker might hit, such as rocks and tree branches

10.

something done for fun or relaxation, such as hobbies, games, and sports



Outdoor Adventures and Sports Kayaking

Reference: All Pages



