

**Write a Persuasive Paragraph** 

Follow the instructions to complete the activity.

NAME

DATE

The use of rockets can be seen as both positive and negative. Use research online and in the library to learn more about an issue involving rockets today. Then, use the information you found to write a persuasive paragraph about the issue.

A persuasive paragraph is a group of sentences used to convince someone to believe or do something. A persuasive paragraph is usually about a noun. This is a person, a place, or a thing. To write a persuasive paragraph, you will also need many describing words. Describing words are called adjectives.

A persuasive paragraph has three parts. The first part is the topic sentence. The topic sentence is usually the first sentence. It tells readers what the writer wants them to think or do. Supporting sentences generally follow the topic sentence. They provide evidence meant to convince readers that the opinion is correct. At the end of a persuasive paragraph, a sentence wraps up, or summarizes, the ideas expressed in the paragraph. This is called the concluding sentence. It is usually a strong sentence.

### **Topic Sentence**

### **Supporting Sentences**

## **Concluding Sentence**

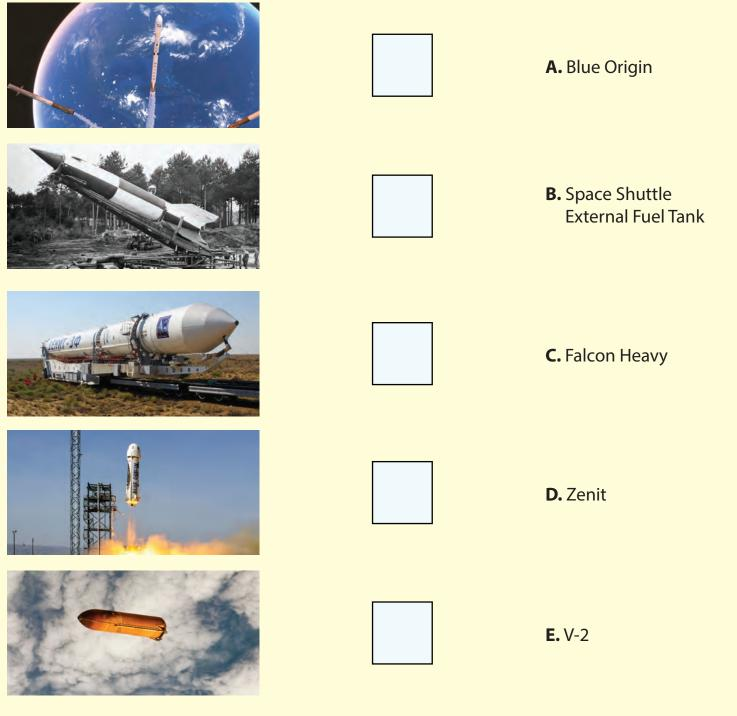


Rockets Flying the Sky Reference: All Pages





Using information found in the book, match the images on the left to the descriptions found on the right. Write each description's letter in the box beside the matching image.





Rockets Flying the Sky Reference: All Pages






# Label the Diagram

Follow the instructions to complete the activity.

NAME

DATE

Using information from the book, write the name of each numbered part of a rocket in the matching spaces below.





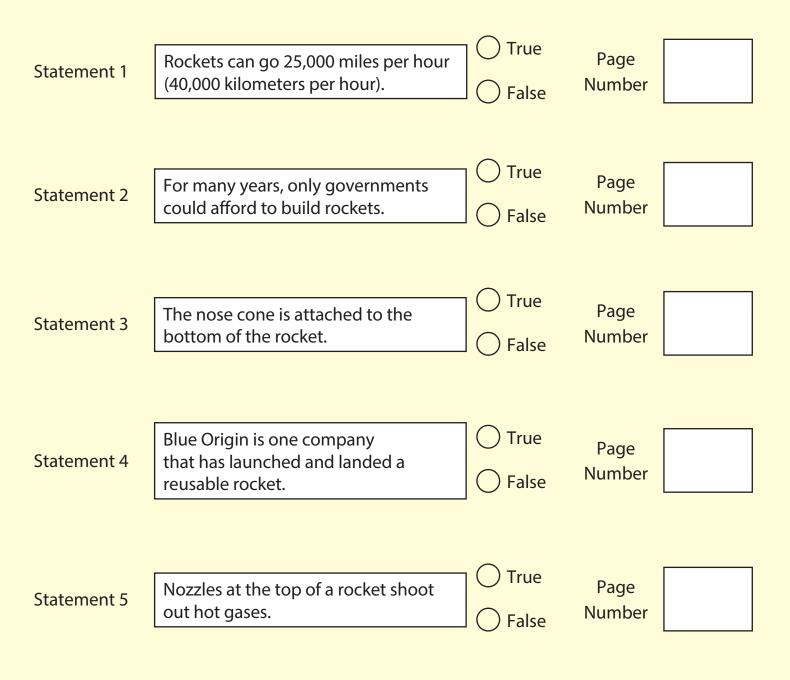


Rockets Flying the Sky Reference: Pages 18–19





Using information found in the book, verify whether the following statements are true or false. Check your answers in the book. List the page number where you found the information beside your answer.





Rockets Flying the Sky Reference: All Pages





Fill in the blanks using the information found in the pages of *Rockets*.

**1.** In the 1940s, Germany began building rocket

2. Rockets carry people and to space.

**3.** The biggest part of a rocket is the system.

- **4.** A few companies are designing rockets that will carry The rockets will take people on a short trip to space.
- 5. Engines burn to produce power.

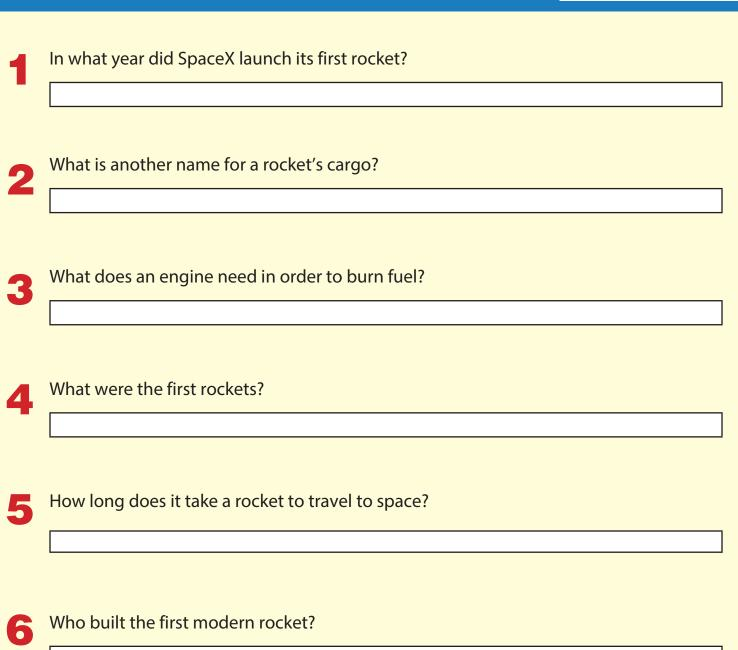




Rockets Flying the Sky Reference: All Pages









Rockets Flying the Sky Reference: All Pages





# 🔀 Key Words Match-Up

Write the words from the list below in the box above the correct definition for each word.

DATE

KEY WORDSastronautspropulsionboostersradarscargosatellitegravitystagemissiles		Y( Sco	Your score is %	
1. 2.	one of the several sections that make up a rocket. Each one has its own fuel and engine. devices that send out radio waves	6. 7.	the natural force that pulls objects towards Earth weapons that are fired or launched at a target	
3. 4.	for detecting and locating objects used for moving a vehicle forward people who are trained to work	8. 9.	items carried by a vehicle from one place to another	
5.	or travel in space small rockets added to the side of a larger rocket to provide extra power		an object or vehicle that orbits a planet or moon, often to collect information	



Rockets Flying the Sky Reference: All Pages





1	2010
2	Payload
3	Oxygen
4	Fireworks
5	Three minutes
6	Robert Goddard



Rockets Flying the Sky Reference: All Pages

